# PORTABLE GLASS BREAKER BY DENS-A-CAN



DENS-A-CAN Portable Glass Breaker with optional remote stop

### **DENS-A-CAN Portable Glass Breaker,**

**Model GB-1,** Utilizes rotating steel drum and breaker plate for its crushing system. This enables it to produce a more uniform cullet size - meeting recycling industry standards. The breaker plate is adjustable to vary the glass cullet size. Capacity is 3 to 4 tons per hour.

### IT"S EASY TO OPERATE:

- Plug in
- Switch "On"
- Load hopper
- Conveyor automatically feeds crusher
- · Cullet is discharged

### **BUILT IN ADVANTAGES INCLUDE:**

- Rotating drum against adjustable/repalceable breaker plate produces uniform cullet.
- Self cleaning tail pully
- Removable tray to catch glass
- Top 2.5 feet of conveyor is enclosed and equipped with a Safety Flap
- Mounted on steel casters for easy mobility
- Underside of the conveyor is enclosed.

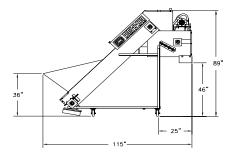
Special features, options, dimensions, and other specifications are detailed on the reverse side

**DENS-A-CAN INTERNATIONAL** 

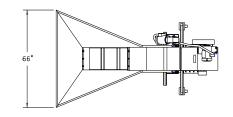
DESIGNERS & MANUFACTURERS of RECYCLING SYSTEMS and EQUIPMENT

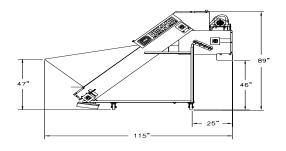
Dens-A-Can is a registered trademark of Stanko Products, Inc. Stanko Products, Inc./dba/Dens-A-Can, Intl.

# DENS-A-CAN PORTABLE GLASS BREAKER



### STANDARD 1/3 CUBIC YARD HOPPER





**OPTIONAL 2/3 CUBIC YARD HOPPER** 

### **SPECIFICATIONS**

# **Special Standard Features:**

Self- cleaning tail pulley- reduces belt damage. Replaceable/Adjustable hardened breaker plate.

Removable tray to catch glass.

Underside of the conveyou is enclosed.

Upperside 2.5' of conveyor enclosed plus safety flap Entry height only 36 inches.

### Other Standard Features:

Crusher Motor - 1 HP 115 or 240 Volt 1-Phase Conveyor Motor - 1/2 HP 115 or 240 Volt 1-Phase

Conveyor Belt - 15" wide, pvc, cleated

Hopper Size - 1/3 Cubic Yard Casters - Four 5" heavy duty Construction - Heavy gauge steel

Wear parts - Hardened Electric Cord - 25' with fitting

### **OPTIONS:**

Crusher Motor - 1 HP 240 or 480 Volt 3-Phase

- 2 HP 240 or 480 Volt 3-Phase

- 2 HP 240 Volt 1-Phase

Conveyor Motor - 1/2 HP 240 or 480 Volt 3 -Phase

- 3/4 HP 110 or 240 Volt 1 -Phase - 3/4 HP 240 or 480 Volt 3 -Phase

Heavy Duty, Large Hopper - 2/3 Cubic Yards

Extra Heavy Duty Conveyor Belt Remote Conveyor "on/off" Switch

Remote Emergency Stop Rail Tracking System

**Delivered Fully Assembled** 

Weight: 800 Pounds

FOB: Greensburg, Pennsylvania Specifications subject to change.

## **DENS-A-CAN INTERNATIONAL**

DESIGNERS & MANUFACTURERS of RECYCLING SYSTEMS & EQUIPMENT R.R. 12 BOX 210 DONAHUE ROAD GREENSBURG, PA 15601 PHONE: 724-834-8080 FAX: 724-834-8907

Dens-A-Can is a registered trademark of Stanko Products, Inc.